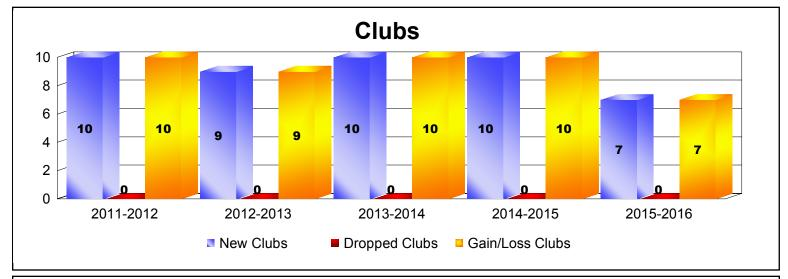
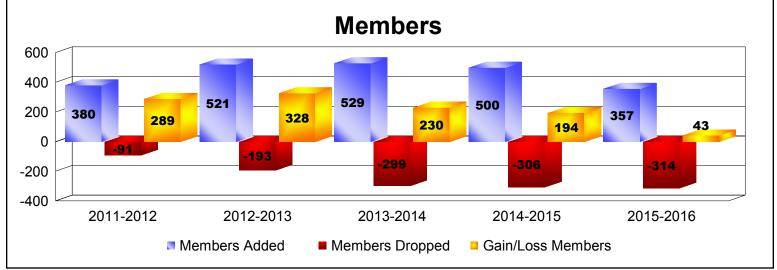
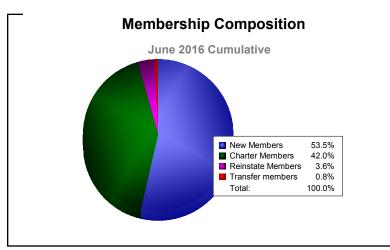
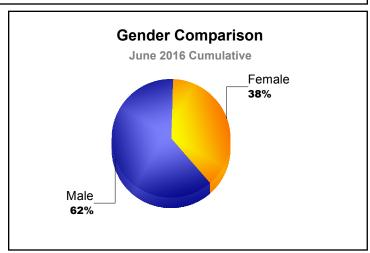
District 404 A1 As of June 2016 Cumulative

Year	New Clubs	Dropped Clubs	Gain/ Loss Clubs	New Members	Charter Members	Reinstate Members	Transfer Members	Total Member Added	Total Members Dropped	Gain/ Loss Members
2011-2012	10	0	10	123	204	52	1	380	-91	289
2012-2013	9	0	9	318	189	14	0	521	-193	328
2013-2014	10	0	10	294	232	1	2	529	-299	230
2014-2015	10	0	10	240	249	4	7	500	-306	194
2015-2016	7	0	7	191	150	13	3	357	-314	43
Average	9	0	9	233	205	17	3	457	-241	217









MBR0065 Page 1 of 1 9/15/2016 10:45:02AM